Comprehension



Narrative Text Structure

C. 002

Compare-A-Character



Objective

The student will identify similarities and differences between characters.



Materials

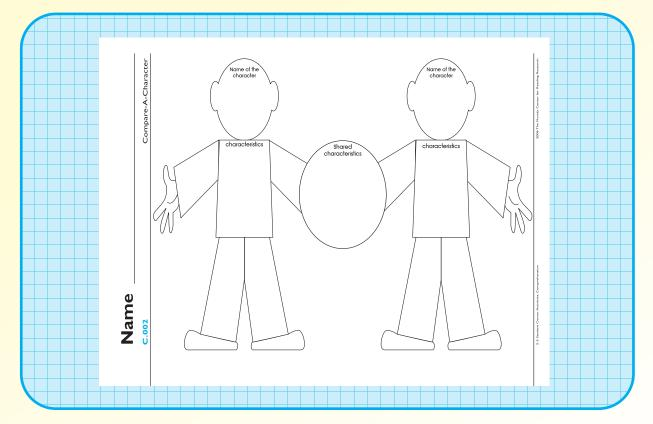
- ▶ Narrative text Choose text within students' instructional-independent reading level range.
- ► Character comparison student sheet
- ▶ Pencil



Activity

Students compare characters using a graphic organizer.

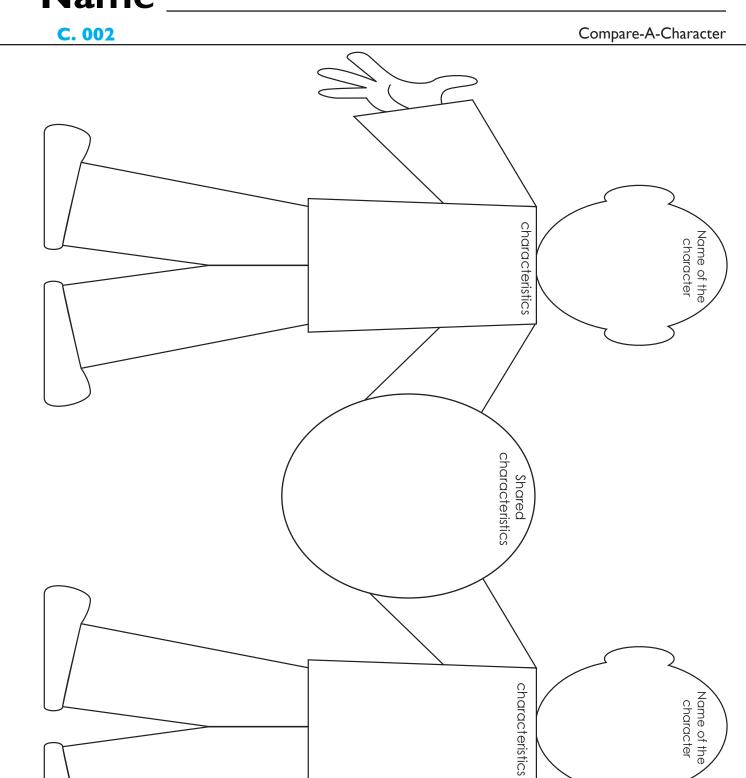
- 1. Place text at the center. Provide the student with a student sheet.
- 2. The student reads the text.
- 3. Names the two main characters in the story and writes each name at the top of the character
- 4. Writes specific character attributes under the names of the characters and then writes the shared characteristics in the circle between the two figures.
- 5. Teacher evaluation

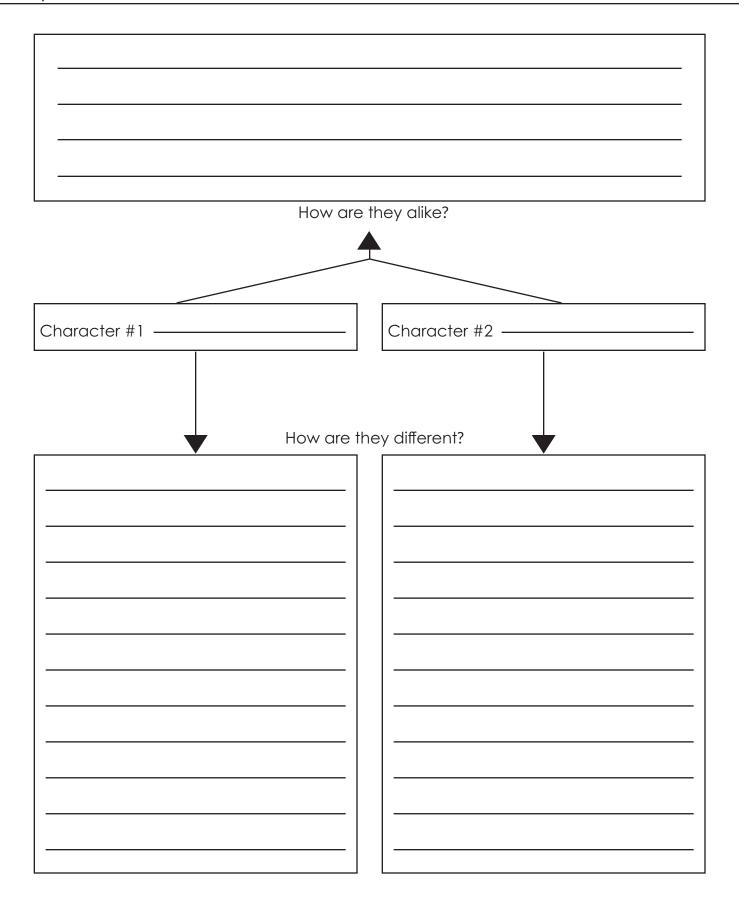




Extensions and Adaptations

- ▶ Use other graphic organizers to compare characters.
- Compare characters in two different stories.





C. 002

Compare-A-Character

Character A		Character B
	Shared Characteristics	
	•	
	•	
	•	
	-	
	-	